

COMPACT POWER RELAY


1 POLE—20 A (FOR AUTOMOTIVE FLASHER LAMP LOAD APPLICATIONS)

FBR51,512 (–WR) SERIES

■ FEATURES

- Relay for flasher lamp load (aut im (iv) application) newly added to our compact power relative Fix 51 Series.
- Long life

 Special contact ε ow, more than 4 million or rations at flasher lamp load of 16 / 10, 8 A inrush, rated 35 / V



■ ORDEKII G INFORMATION

[Example] $\frac{FBR5}{(a)} \underbrace{\begin{array}{c} 1 \\ 0 \end{array}} \underbrace{\begin{array}{c} 12 \\ \vdots \end{array}} \underbrace{\begin{array}{c} WR \\ (d) \end{array}} \underbrace{\begin{array}{c} -** \\ (e) \end{array}}$

(a)	Series Name	FBR51 : FBR51 Ser +s (c., tact gap 0.3 mm)
(b)	Structure	: Plastic sealed ty _k
(c)	Nominal Voltage	J9
(d)	Contact Material	WR : Specif conflict *
(e)	Custom Designation	To be assigned custom sp_cif_c+ion

^{*} The contact materials of the movable and stationary contacts are different. Therefore, the specified load polarity must be observed to achieve rated life. Refer to life test examples and schematic.

1

■ SPECIFICATIONS

Item			FBR51 Series		
Contact	Arrangement		1 form A		
	Material		Special contact		
	Voltage Drop (resistance)		Maximum 100 mV (at 1 A 12 VDC)		
	Ratings		14 VDC-135 W (load: tungsten lamp)		
	Maximum Carrying Current		25 A/ 1 hour (25°C, 100% rated coil voltage)		
	Max. Inrush Current (reference)		60 A		
	Max. Switching Current (reference)		35 A 16 VDC		
	Min. Switching Load*1 (reference)		6 VDC, 1 A		
Coil	Operating Temperature		−40°C to + 85°C (no frost)		
	Storage Temperature		-40°C to +100°C (no frost)		
Time Value	Operate (at nominal voltage)		Maximum 10 ms		
	Release (at nominal voltage)		Maximum 5 ms		
Life	Mechanical		1×10^7 operations minimum		
	Electrical		4× 10 ⁶ operations minimum 16 VDC inrush 28 A (0.5s ON, 0.5s OFF), 135 W (load: tungsten lamp)		
Other	Vibration Resistance		10 to 55 Hz (double amplitude of 1.5 mm)		
	Shock Resistance	Misoperation	100 m/s ²		
		Endurance	1,000 m/s ²		
	Weight		Approximately 6 g		
	Polarity		N.O. Terminal: (+)side COM. Terminal: (-)side		

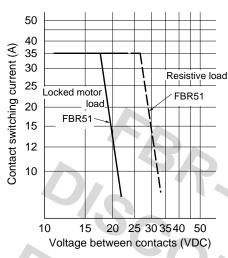
^{*1} Values when switching a resistive load at normal room temperature and humidity and in a clean environment. The minimum switching load varies with the switching frequency and operating environment.

■ COIL DATA CHART

■ COIL DATA CHART									
MODEL	Nominal	Coil resistance (±10%) (at 20°C)	Must operate voltage	Thermal resistance					
FBR51 Series	voltage								
FBR51ND09-WR	9 VDC	135 Ω	5.4 VDC (at 20°C) 6.8 VDC (at 85°C)						
FBR51ND10-WR	10 VDC	180 Ω	6.3 VDC (at 20°C) 7.9 VDC (at 85°C)	73°C/W					
FBR51ND12-WR	12 VDC	240 Ω	7.3 VDC (at 20°C) 9.2 VDC (at 85°C)						

■ CHARACTERISTIC DATA

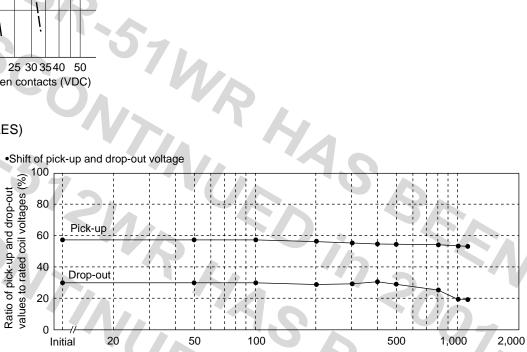
1. MAXIMUM BREAK CAPACITY



2. LIFE TEST (EXAMPLES)

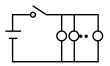
Test item 16 VDC, inrush 28 A Tungsten lamp load (12 V 23 Wx5 pieces+ 12 V 10 Wx2 pieces) 0.5s ON, 0.5s OFF

•Shift of pick-up and drop-out voltage



No. of operations (x104)

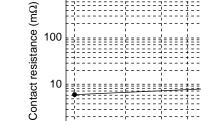
•Test circuit



----28 A

12 A 0 A

 Shift of contact resistance 1,000 ह≡ Circuit wave form



Initial

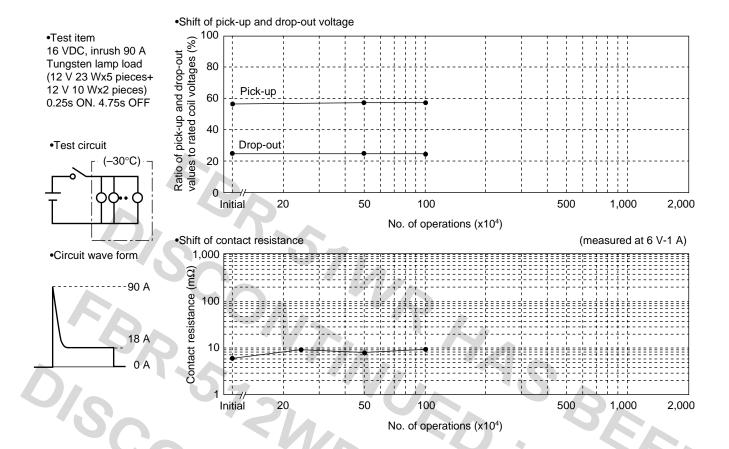
20

50

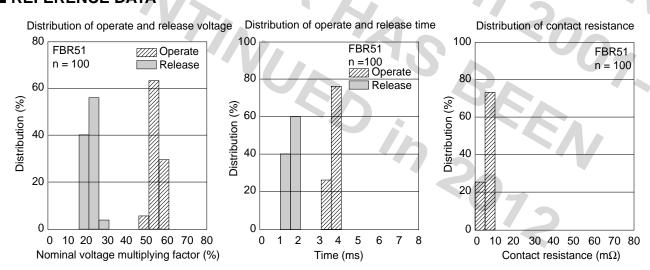
(measured at 6 V-1 A) 500 1,000 2,000

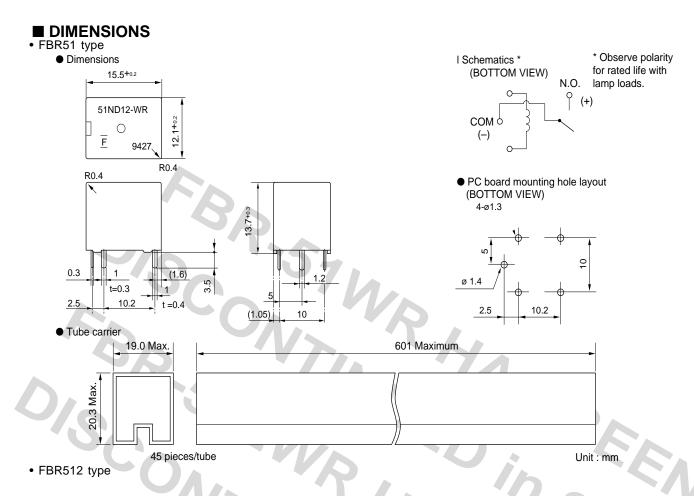
No. of operations (x104)

100



■ REFERENCE DATA





Fujitsu Components International Headquarter **Offices**

Japan

Fujitsu Component Limited Gotanda-Chuo Building 3-5, Higashigotanda 2-chome, Shinagawa-ku

Tokyo 141, Japan

Tel: (81-3) 5449-7010 Fax: (81-3) 5449-2626

Email: promothq@ft.ed.fujitsu.com

Web: www.fcl.fujitsu.com

North and South America

Fujitsu Components America, Inc. 250 E. Caribbean Drive Sunnyvale, CA 94089 U.S.A. Tel: (1-408) 745-4900

Fax: (1-408) 745-4970 Email: marcom@fcai.fujitsu.com

Web: www.fcai.fujitsu.com

Europe

Fujitsu Components Europe B.V.

Diamantlaan 25 2132 WV Hoofddorp Netherlands

Tel: (31-23) 5560910 Fax: (31-23) 5560950

Email: info.marketing@fceu.fujitsu.com

Web: www.fceu.fujitsu.com

Asia Pacific

Fujitsu Components Asia Ltd. 102E Pasir Panjang Road #04-01 Citilink Warehouse Complex

Singapore 118529 Tel: (65) 375-8560 Fax: (65) 273-3021 Email: fcal@fcal.fujitsu.com www.fcal.fujitsu.com

© 2001 Fujitsu Components America, Inc. All company and product names are trademarks or registered trademarks of their respective owners. Rev. 09/2001